

LUCIADOS

TOBAGO

Seorget

UR

WARTENT

LILI201

Grow Your Exports to Costa Rica the Dominican Republic PANAMA Bogota

JIC Barre

PanamaCity

acksonville

Nassau

HE BAHAMA

Medellino

Call

ECUADOR

Puerto Rico

LONBH

IOMINICAN

Indo

Guatemala City o Penni Guatemala Salvadoror o Managua San Jose COSTA PICA Islas gedo villagi**june 28, 2022** Zoë Munro, Program Director zmunro@gsgp.org

AMERIC

allaso

ITE

choeni

Guadalajarao





Great Lakes St. Lawrence Governors & Premiers

• More than 30 years of collaboration among the region's chief executives:

Illinois	Indiana	Michigan	Minnesota	New York
Ohio	Ontario	Pennsylvania	Québec	Wisconsin

- Growing the region's economy and protecting the world's greatest freshwater system
 - Chair:

Wisconsin Governor Tony Evers

• Vice Chair:

Ohio Governor Mike DeWine





Great Lakes St. Lawrence Governors & Premiers

Award-Winning Project Portfolio

Economy

- Promoting SME Exports
 Growing Strong Clusters
- - Maritime
 - Transportation Tourism Cruising
- Attracting Foreign
 Investment


Environment

- Managing Sustainable Water Use
- Restoring and Protecting the Great Lakes St. Lawrence



GSGP Trade Missions

PROVEN RESULTS



Abu Dhabi, Argentina, Australia, Brazil, Chile, Czech Republic, Colombia, Dubai, Germany, India, Indonesia, Japan, Mexico, New Zealand, Peru, Poland, Romania, South Africa, South Korea, Qatar, Québec, Tanzania, Thailand, Turkey, Vietnam, UAE and the United Kingdom





6



GSGP Caribbean Basin Multi-State Trade Mission September 12-16, 2022

Great Lakes St. Lawrence Governors & Premiers Caribbean Trade Office June 28, 2022 Richard Zurba / Executive Director Juan Millan / Director, Central America / DR





The CARIBBEAN/CENTRAL AMERCIA REPRESENTATION











Richard Zurba



Kemi Linton

Executive Director

Director, Caribbean



Juan Millan

Director, CARD

GSGP, Caribbean Trade Office (CTO) Key Contacts



Introductions









MICHIGAN ECONOMIC DEVELOPMENT CORPORATION





Department of Development PA

pennsylvania DEPARTMENT OF COMMUNITY & ECONOMIC DEVELOPMENT

GSGP Caribbean Trade Office (CTO) States using services in shared trade office



Introductions





40 + countries across the English, French and Spanish Caribbean/ Central America

71.5 million people

Over USD 57 billion in imports from the Caribbean & Central America for 2019.

DR imports were 9.2 billion for 2019

GSGP, Caribbean Trade Office (CTO) Staff Presence



GSGP Services



Market Outreach / Insights Market Selection / Counseling Market Sector Research Qualified Business Counterpart Matching Regulatory Requirement Research Company Background Research Individualized Company In-Africa Appointments (and other tasks on request)

Group Events

Trade Shows / Trade Ventures Symposiums and Workshops









Market Overview



REGION **USA GOODS USA GOODS** IMPORTS EXPORTS (2019)(2019)Caribbean \$26.5 billion \$11.3 billion \$31.4 billion \$20.8 billion Central America



Source:(http://tse.export.gov/)

Key Business Trends



- De-Globalization / Intra-Regional Trade More Important "Near Shoring"
- Less Just-In-Time emphasis
- Fuel prices / cost of logistics
- Food prices / localization




Demographics / USA & Canada are older markets.



Market Overview

Long historical trading relationship with the USA through the:

- Caribbean Basin Economic Recovery Act 1984 (CBERA)
- US-Caribbean Basin Trade Partnership Act 2002 (CBTPA)
- Haitian Hemispheric Opportunity through Partnership Encouragement Act 2008 (HOPE)
- Haiti Economic Lift Program 2010 (HELP)
- Dominican Republic-Central America-USA Free Trade Agreement (CAFTA-DR)







Caribbean / CARICOM



Antigua & Barbuda Bahamas Barbados Belize Dominica

Grenada

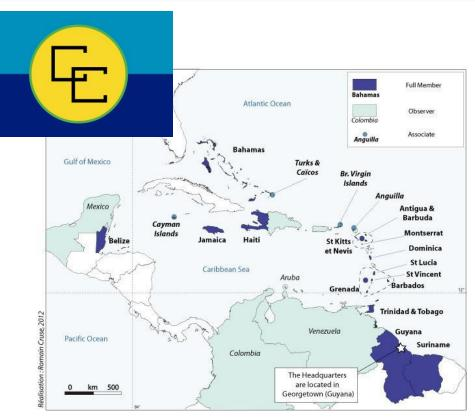
Guyana

Haiti

Jamaica Montserrat St Lucia St Kitts & Nevis St Vincent & Grenadines Suriname Trinidad & Tobago

Associate Members:

AnguillaCayman IslandsBermudaTurks and Caicos IslandsBritish Virgin Islands





Market Overview

- Caribbean Diaspora in the USA and Familiarity with USA Brands, Taste ,Culture
- Imports from the USA have been beneficial due to proximity and quality.
- High food imports & linkages with the tourism sector
- High tourist destination, approx. 50% from USA.
- Regulatory environment open to USA products.














CENTRAL AMERICA + REPÚBLICA DOMINICANA= CARD





Regional Distribution, Shipping and Logistics



- Regional distribution, local distributors, end-users
- Weekly shipping routes
- Similar border clearance procedures



Supply chain disruptions and impact on the region



Caribbean: Close Market

Trade between the USA and the Central America has been built on:

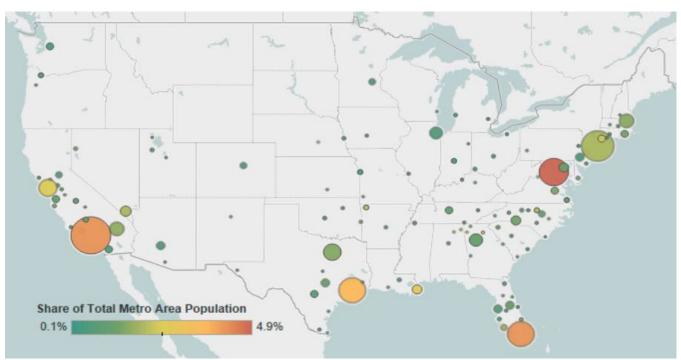
- Reliability
- Trusted brands, product quality
- Proximity-weekly shipping routes
- Experience
- Cultural Proximity





Central American migration to the USA





 The Great Lakes states in the USA are home to
 480,000 migrants

from Central America

The most important location in Great Lakes is the New York metro area (48%).

State	Migrants
New York	282,072
Illinois	62,524
Pennsylvania	36,201
Ohio	29,700
Indiana	20,765
Minnesota	20,207
Michigan	18,331
Wisconsin	10,269

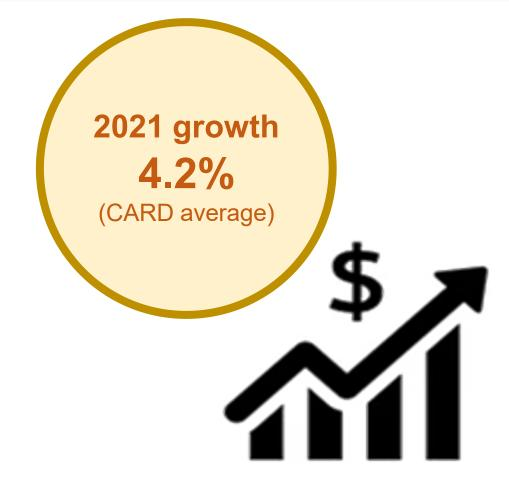


GDP growth



- Strong growth predicted after covid
- Remittances reached \$34B during the pandemic: 10% increase

País	2019	2020ª	2021 ^b
Costa Rica	2,1	-4,5	3,0
El Salvador	2,4	-8,6	3,5
Guatemala	3,8	-2,5	3,5
Honduras	2,7	-8,0	4,5
Nicaragua	-3,9	-4,0	1,3
Panamá	3,0	-11,0	5,5
República Dominicana	5,1	-5,5	5,0
Promedio CARD ^c	3,2	-6,1	4,2









- Several regional integration treaties and initiatives since 60's.
- General Treaty of Central American Economic Integration:
 - Free trade for 99% of the goods of Central American origin
 - Common tariffs for third-country goods
 - SIECA is the authority that oversees the implementation of this treaty
- Customs union: next step in the integration. Guatemala and Honduras started a customs union in 2017, which El Salvador joined in 2018.







Multilateral funds

- International cooperation provides opportunities to work in Central America
 - Important role of USAID (with EU, Japan, etc.)
 - Foreign cooperation funds involve higher compliance requirements





GOVERNANCE

COMPLIANCE





International cooperation

- The US government has announced a 4year strategy addressing migration from Central America (Guatemala, Honduras, El Salvador)
- **4 billion USD** investments in Central America.
- Public-private partnership





World-class ports



Freight (TEU) in main ports (2019)

Guatemala	Quetzal	507,810
	Barrios	420,827
	Santo Tomás	565,389
El Salvador	Acajutla	249,472
Honduras	Cortés	643,856
	Castilla	110,000
	San Lorenzo	36,851
Nicaragua	Corinto	167,798
Costa Rica	Caldera	298,175
	Limón - Moín	218,688
	TCM	1,011,703
Panamá	Balboa	1,762,417
	PSA	873,361
	Colón	784,252
	Manzanillo	2,313,346
	Cristóbal	975,213
	TOTAL	10,939,158







Fuente: SIECA con información de los Ministerios de Comunicaciones, Obras Públicas, Infraestrucutra o Transporte.



Estadísticas aeroportuarias (2019)

País	Aeropuerto	Año	Volumenes de carga (ton)
Guatemala	La Aurora	2019	70,845
El Salvador	Monseñor Óscar Arnulfo Romero y Galdámez	2018	92,777
Honduras	Toncontín	2018	19,972
Nicaragua	Augusto César Sandino	2017	25,639
Costa Rica	Juan Santa María	2019	92,072
Panamá	Tocumen	2019	121,205
NEODECH WORKS	TOTAL		422,510

Fuente: SIECA



Connectivity and infrastructures



- Coordinated border management program
- Customs modernization
 - RFID technology
 - Automated cameras
- DUCA: single customs document for trade
- Regional logistics plan



El Salvador summary

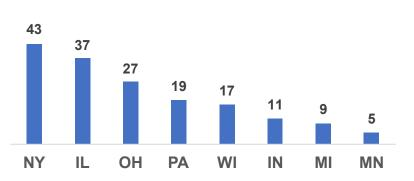


- Total imports from Great Lakes states: • **169 million dollars**
- vehicles, aircraft.

Main products: machinery, textiles, food,







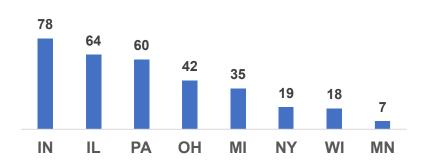
Honduras summary



- Total imports from Great Lakes states:
 326 million dollars
- Main imports: electronics, meat, plastics, machinery.









Guatemala summary

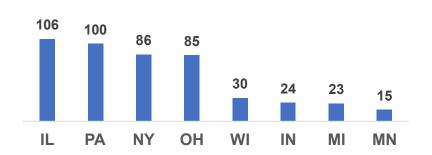


Total imports from Great Lakes states:
 470 million dollars

Main imports: machinery, vehicles, textiles.









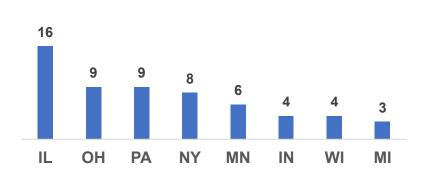
Nicaragua summary

- Total imports from Great Lakes states:
 60 million dollars
- Main imports: meat, machinery, textiles, electronics











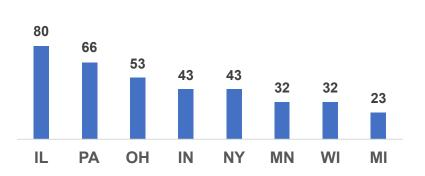
Panama summary



- Total imports from Great Lakes states:
 374 million dollars
- Main imports: pharma, machinery, vehicles, electronics







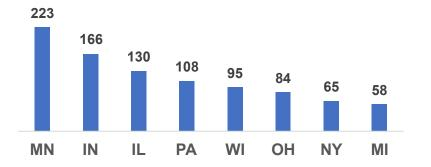
Costa Rica summary

- Total imports from Great Lakes states:
 929 million dollars
- Main imports: industrial, like precision equipment, electric equipment and electronics, machinery, plastics.

Main suppliers: Minnesota is a key exporting state to Costa Rica.





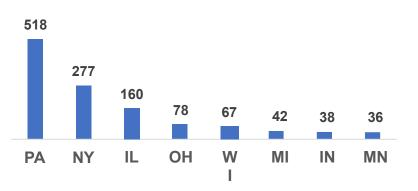




Dominican R. summary

- Total imports from Great Lakes states:
 1.217 billion dollars
- Diversity of products. The two most important ones, oil and tobacco, are exported only from Pennsylvania and represent 29% of the total exports.
- Main imports: oil, tobacco, precious stones, machinery and equipment.







Final tips



- It is a promising market: agri-business, tourism or near-shoring,
- With their own challenges corruption, insecurity, market differences...
- Hard to find a partner that covers both CA and DR
- Long sales process and based on personal relations and more casual sytle...
 - it takes time but CARD is worth the ride!



Q & A



Contact information:

- Richard Zurba
- Email: <u>gsgp@gsgpcto.net</u>
- Kemi Linton
- Email:<u>klinton@gsgpcto.net</u>
- Juan Millan
- Email: jmillan@gsgpcto.net



GREAT LAKES ST. LAWRENCE GOVERNORS & PREMIERS





GSGP Central America Trade Mission 2022

Multi-Sector Trade Mission September 12-16, 2022

Each mission participant will receive a customized schedule of B2B meetings to meet with prospective customers and business partners.



Mission Costs:

In-Person Participation Fee: US \$1,500 per company (additional company participant \$500) Includes group ground transport, networking events, briefing and logistical assistance.

Brief Market Research & Customized Appointment Setting Fee*: Costa Rica US \$2,900 Dominican Republic US \$2,900

* Grant funding is available in many States to offset from 50-75% of mission costs.

Registration Deadline: August 1st, 2022



http://www.gsgp.org/projects/international-trade/trade-missions/



UNITED FOR GROWTH

Questions?



Zoë Munro

Program Director

- **P** 614.507.3989
- E <u>zmunro@gsgp.org</u>

www.gsgp.org