

UNITED FOR GROWT

# Grow Your Exports to South Africa and Kenya

November 9, 2022 Zoë Munro, Program Director zmunro@gsgp.org





## Great Lakes St. Lawrence Governors & Premiers

• More than 30 years of collaboration among the region's chief executives:



• Growing the region's economy and protecting the world's greatest freshwater system

• Chair: Wisconsin Governor

Tony Evers

• Vice Chair: Ohio Governor

Mike DeWine





Great Lakes St. Lawrence **Governors & Premiers** 

Award-Winning Project Portfolio

## **Economy**

- Promoting SME ExportsGrowing Strong Clusters
  - Maritime Transportation
    Tourism
    Cruising
- Attracting Foreign Investment

### Environment

- Managing Sustainable Water Use
- Restoring and Protecting the Great Lakes St. Lawrence

## **16 Trade Offices**



## **GSGP Trade Missions**

PROVEN RESULTS

1,000+
companies
assisted
per year

\$1.06
billion
in 2016-2021
export sales

32+ trade missions



Abu Dhabi, Argentina, Australia, Brazil, Chile, Czech Republic, Colombia, Dubai, Germany, India, Indonesia, Japan, Mexico, New Zealand, Peru, Poland, Romania, South Africa, South Korea, Qatar, Québec, Tanzania, Thailand, Turkey, Vietnam, UAE and the United Kingdom





## **GSGP Africa Trade Mission**



GREAT LAKES
ST. LAWRENCE
GOVERNORS
& PREMIERS



GSGP Africa Trade Office
Richard Zurba, Director / November 2022



## GSGP Africa Coverage:





**GSGP Africa** staff coverage



**Serving US Great Lakes companies since 1999** 





### **GSGP Africa Services:**

Market Outreach / Insights
Market Selection / Counseling
Market Sector Research
Qualified Business Counterpart Matching
Regulatory Requirements Research
Company Background Research
Individualized Company In-Africa Appointments

Group Events
Trade Shows
Trade Ventures/Missions
Symposiums and Workshops





## Sectors of High Interest:

Agricultural Technology / Food Processing
Automotive Machinery technology, Accessories
Aviation: MRO / Aircraft
Chemicals – specialty chemicals and technology
Education / Institutional Partnering
Information Technology / BPO Partnering
Infrastructure support in Roads, Ports, Rail
Machinery and high-tech manufacturing inputs











Medical equipment, and Healthcare requirements
Mining Equipment / Conveyor technologies
Power Generation & Supply /Renewable Energy

Railway, Port, Road technologies. Telecommunications Water Technologies

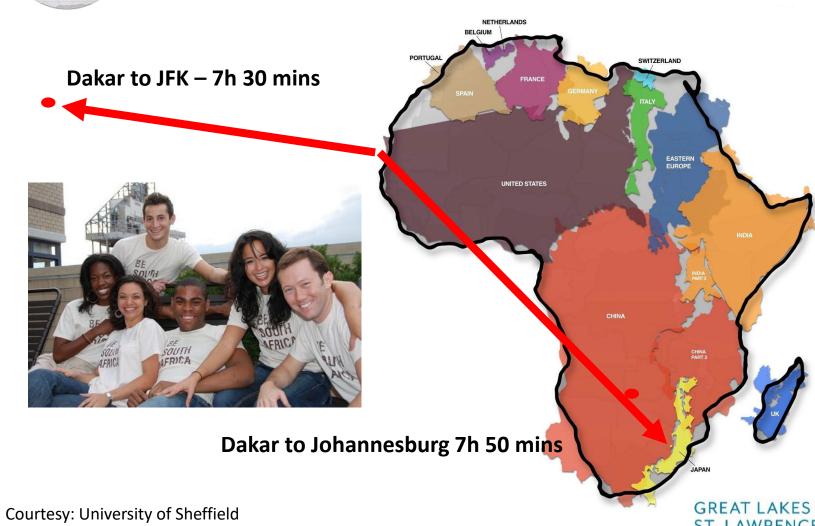




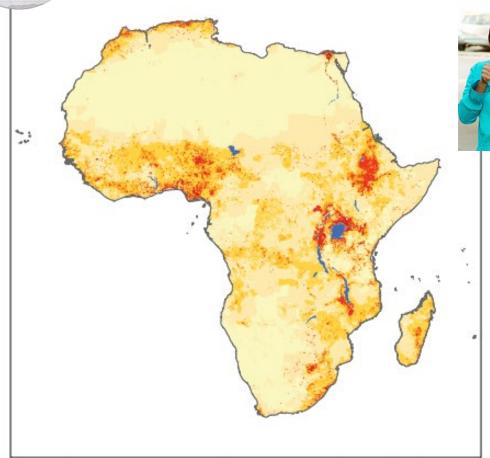




## Relative Geographic Size:



## **Urbanization:**

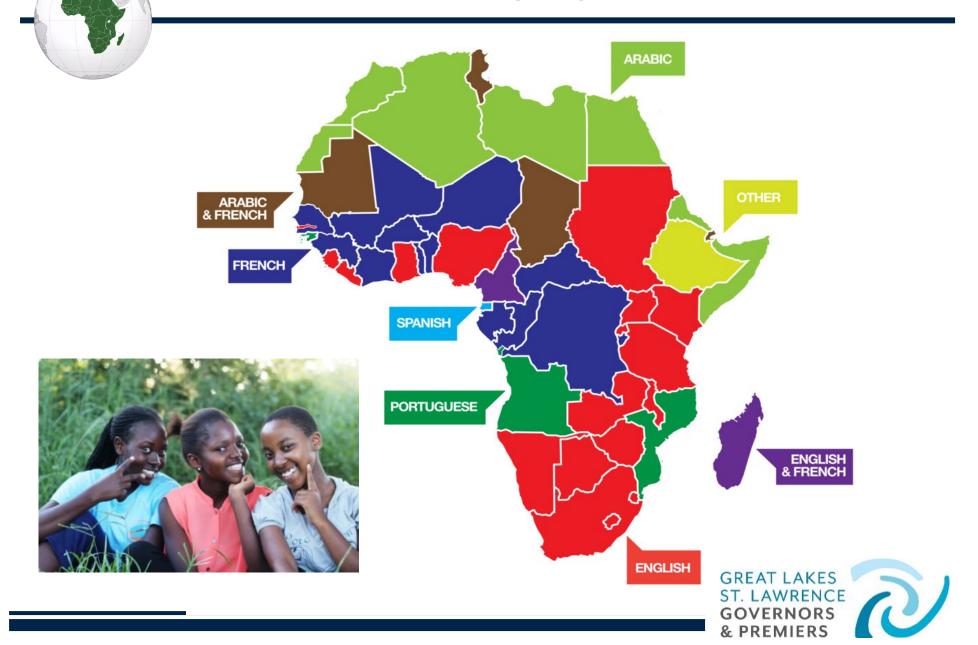


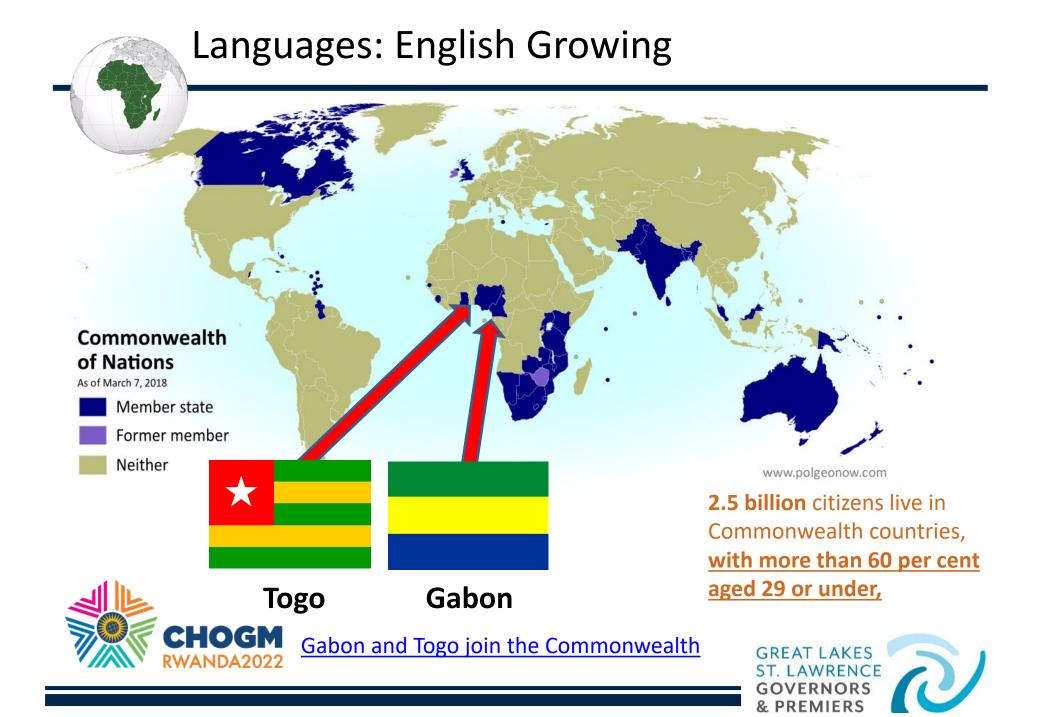


Courtesy: OECD/UN Africa Economic Outlook 2015



## Communication: Languages

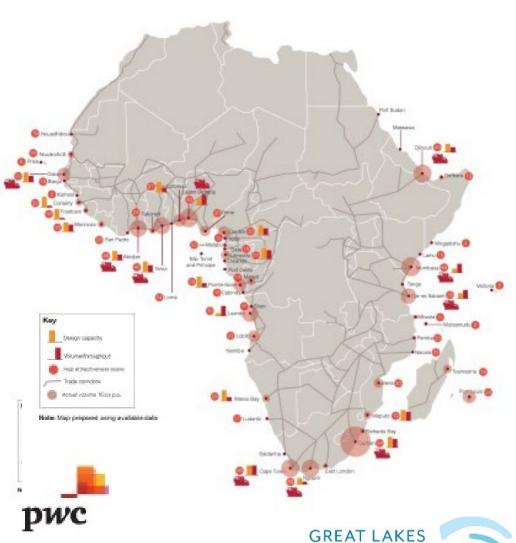




## Infrastructure: Growing Demand

Structure of ports, rail and roads have Left a latent market Open which the AfCFTA addresses.





## AfCFTA:



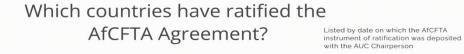
Creating One African Market

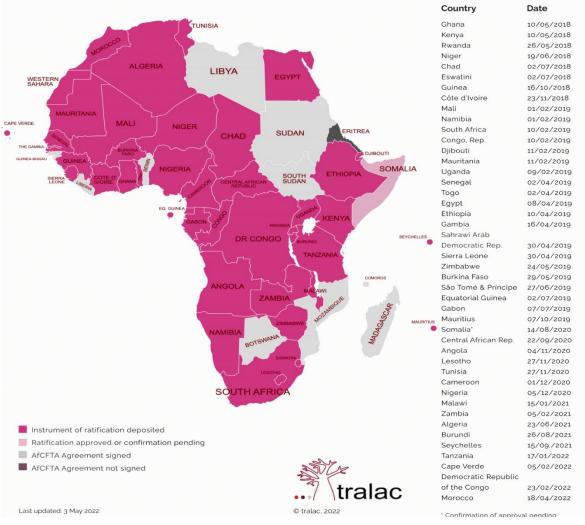




GOVERNORS & PREMIERS

## AfCFTA:







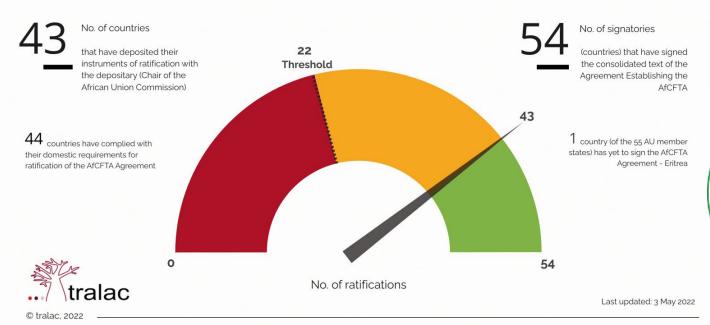
Creating One African Market





## AfCFTA:

#### AfCFTA Ratification Barometer





Number of ratifications deposited

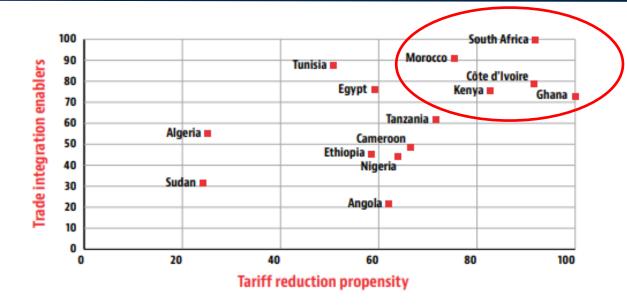


© tralac, 2022

Last updated: 3 May 20



## **AfCFTA**



Those inside the red circle have most to gain Immediately though AfCFTA.

#### Trade integration enablers

Favorable conditions:

- · Regulatory environment
- · Stable, business-friendly environment
- Competitiveness of labor and production markets
- Increased quality of infrastructure
- Logistical performance
- · International trade environment

#### Tariff reduction propensity

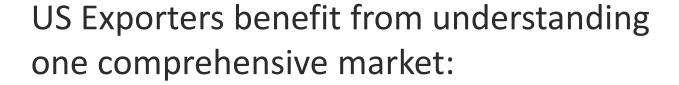
Determining factors:

- · Trade impact of removing tariffs
- · Attractiveness to foreign investments
- External trade propensity
- Recent trade performance
- Bilateral trade
- Manufacturing capacity to increase production

Courtesy: Oxford Economics / Baker McKenzie



## AfCFTA Benefits for USA:





- 1. Common tariffs;
- 2. Rules of origin;
- 3. Customs standards;
- 4. Standards and conformity assessment,
- 5. Sanitary and phytosanitary measures
- 6. Intellectual Property Rights.



Commonalities allow for easier analytics and better transparency.



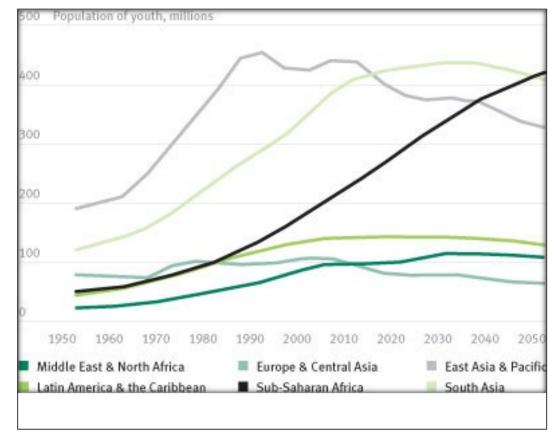


## Demographics:

#### 2.5 billion in 2035.

## 1.35 Billion People

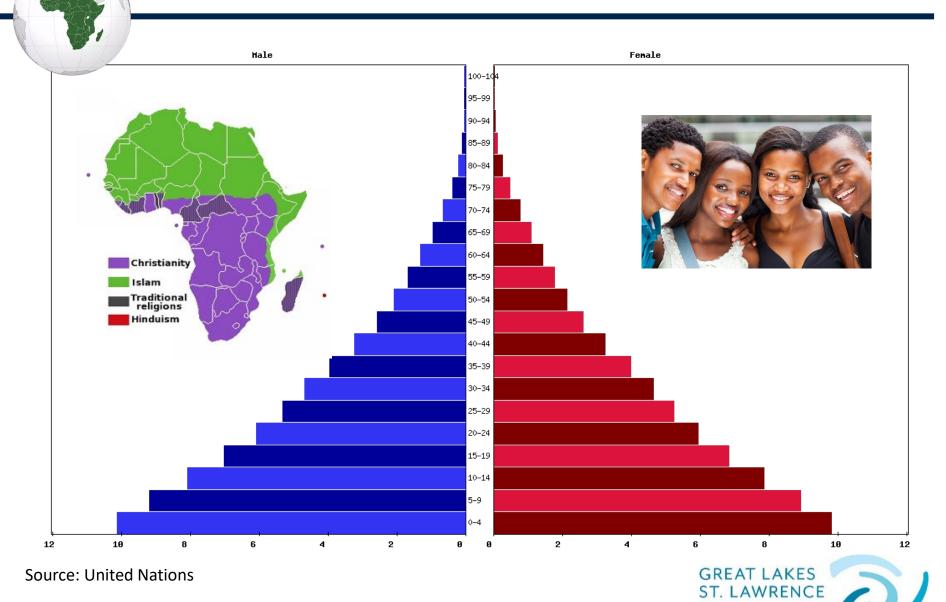




Source: World Bank



## Demographics:



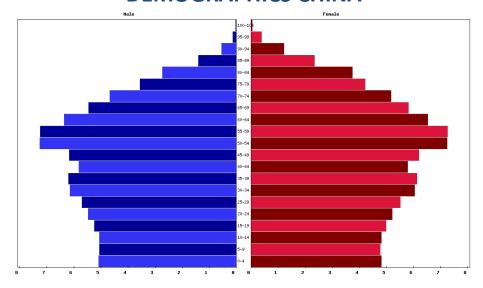
GOVERNORS & PREMIERS



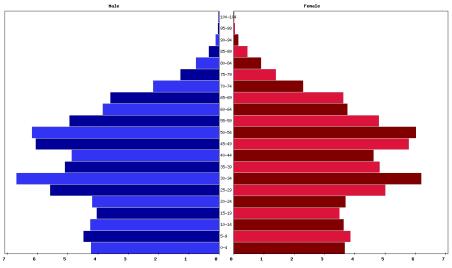
## Africa Demographics



#### **DEMOGRAPHICS CHINA**



#### **DEMOGRAPHICS EUROPE**



Population (ten million)

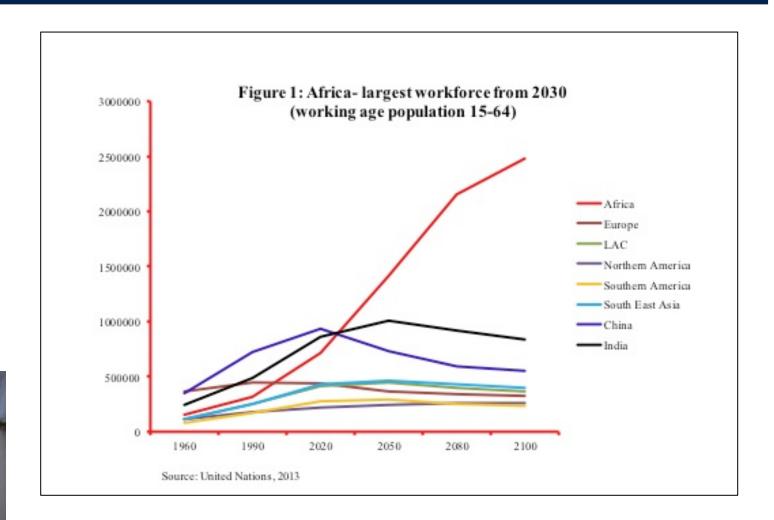


Population (million)

**Source: United Nations** 



## Demographics: Market Size:





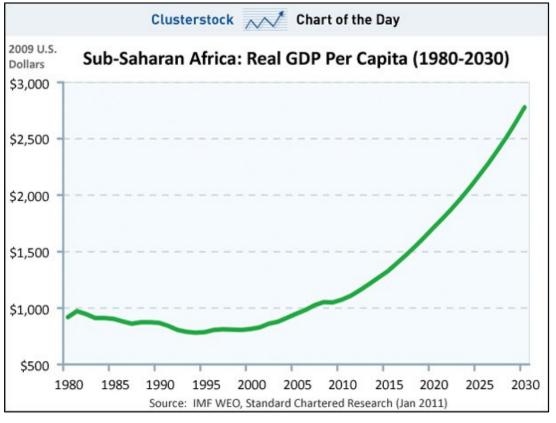
Source: United Nations





## Demographics: Market Size:





Source: IMF





## Demographics: Youth

Culture of under 30s in African Middle Class

- Communicate in Global Languages (English / French);
- 2. Access to Global Information;
- 3. Entrepreneurial / Education Focused



Combined with Cultural Characteristics, this produces an equation that did not exist in East Asia during the 1970s and 1980sduring that region's take-off phase.



## Demographics: Youth

## Top Ten Global Job Requirements

## in 2020

- Complex Problem Solving
- Critical Thinking
- Creativity
- 4. People Management
- Coordinating with Others
- 6. Emotional Intelligence
- Judgment and Decision Making
- Service Orientation
- Negotiation
- Cognitive Flexibility

## in 2015

- Complex Problem Solving
- Coordinating with Others
- 3. People Management
- Critical Thinking
- Negotiation
- Quality Control
- Service Orientation
- 8. Judgment and Decision Making
- Active Listening
- Creativity

Courtesy: Future of Jobs Report: World Economic Forum




## Trends: the China Factor

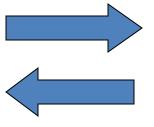


& PREMIERS



## Our Purpose:



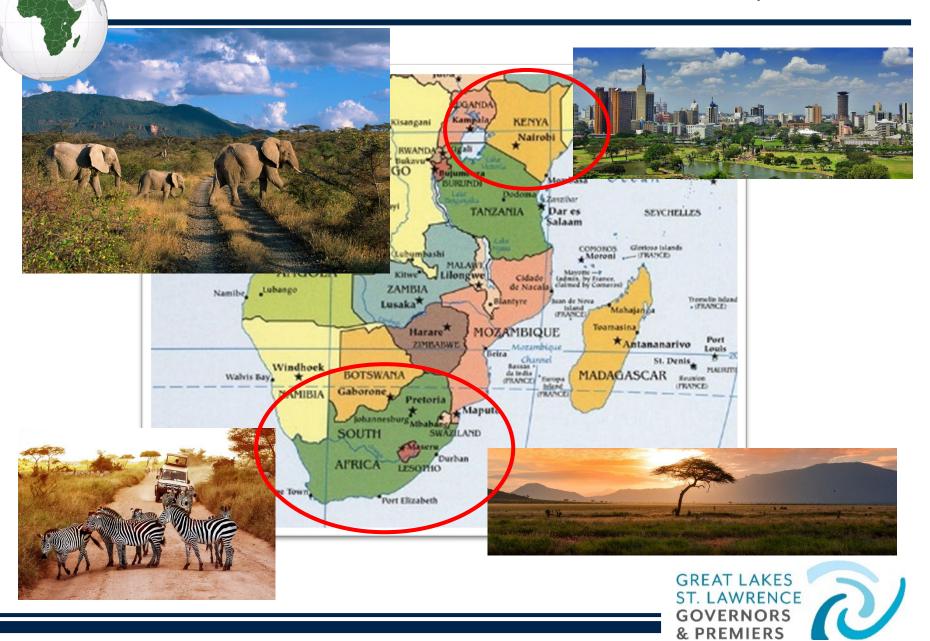








## GSGP Africa Trade Mission: Feb 13-18, 2022

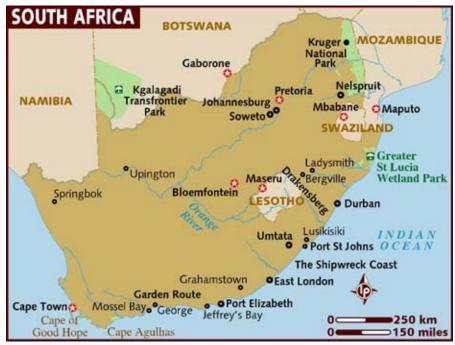


## **GSGP Africa Trade Mission:**





## South Africa





**GDP (PPP)**: \$680 billion (2019 est.) **GDP (FX):** \$280 billion (2019 est.)

**Per Capita GDP (PPP):** \$11,500 (2019 est.)

Economic Growth: 1.9% (2022 est. real growth)

Geographic Size: 1,219,090 sq km

**Currency**: South African rand \$1 = 17.9 (Jan 22) **Industries**: agriculture: 2.2%; industry: 29.2%

services: 68.7%

**Imports:** \$103 billion (2019)

**Capitals:** Pretoria, Cape Town, Bloemfontein **Languages**: IsiZulu (official) 22.7%, IsiXhosa

(official) 16%, Afrikaans (official) 13.5%, English

(official) 10% other.







## **GSGP Africa Trade Mission:**







**Population**: 55.8 million

**GDP (PPP)**: \$227 billion (2019 est.) **GDP (FX)**: \$95.5 billion (2019 est.)

**Per Capita GDP (PPP):** \$4,200 (2020 est.)

**Economic Growth**: 5.4% (2022 est. real growth)

Geographic Size: 580,367 sq km

**Currency**: Kenyan Shilling (KES) \$1 = 120 (Nov 22) **Industries**: agriculture: 32.9%, industry: 17.8%

services: 49.2%

**Imports:** \$20.4 billion (2019 est.)

Capital: Nairobi

Languages: English (official), Kiswahili (official),

numerous indigenous languages

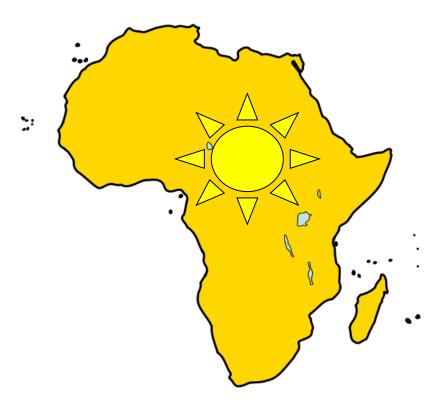












Thank You!

# GREAT LAKES ST. LAWRENCE GOVERNORS & PREMIERS

#### **GSGP Africa Trade Office**

Block 2, Ground Floor Kingfisher Office Park Mount Edgecombe 4301 South Africa

P.O. Box 450 Menlyn 0063 South Africa

Tel: +27-12-993-0159

Email: gsgp@gsgp.africa

Websites: <a href="https://www.gsgp.africa">www.gsgp.africa</a> / <a href="https://www.zurcom.net">www.zurcom.net</a>

www.ibgglobal.com



## GSGP South Africa and Kenya Trade Mission 2022

## Multi-Sector Trade Mission February 13-17, 2023

Each mission participant will receive a customized schedule of B2B meetings with prospective customers and business partners.



#### **Mission Costs:**

In-Person Participation Fee: US \$1,500 per company (additional company participant \$500) Includes group ground transport, networking events, briefing and logistical assistance.

Brief Market Research & Customized Appointment Setting Fee\*: South Africa US \$2,700 Kenya US \$2,700

\* Grant funding is available in many States to offset 50-75% of mission costs.



## GSGP Africa Trade Mission: Itinerary

Day	Location	Activity
Friday Feb 10	Arrive in South Africa	Travel to Pilannesburg / Sun City
Saturday Feb 11	Optional Safari – Pilanesberg / Sun City	Optional Safari
Sunday Feb 12	Optional Safari – Pilanesberg / Sun City	Optional Safari Arrive at Hotel, Johanneburg
Monday Feb 13	Johannesburg, Pretoria, South Africa	Orientation Business Meetings Welcome Dinner (GSGP)
Tuesday Feb 14	Johannesburg/Pretoria, South Africa	Business Meetings Informal Dinner (own cost)
Wednesday Feb 15	Johannesburg/Pretoria, South Africa Flight to Nairobi, Kenya	Business Meetings / Flight
Thursday Feb 16	Nairobi, Kenya (or alternative country based on requirements)	Business Meetings
Friday Feb 17	Nairobi, Kenya (or alternative country based on requirements)	<b>Business Meetings</b>
Saturday	Depart for USA	
		CREAT LAKES -



UNITED FOR GROWTH

## Questions?



#### **Zoë Munro**

**Program Director** 

- **p** 614.507.3989
- E zmunro@gsgp.org

www.gsgp.org