

ElPasi

Monter

Guate

Sa

Guadalajar

kevillagigedo (Mexico)

phoenis



BARBAN

AND TOBAGO

Georget

NR

UNITED FOR GROWTH

Grow Your Exports to the Caribbean and **Central America Webinar**

Nanc

Sanj

Panama

cksonville

Nassau

THEBAHAM

Mer

ECUADOR

MINICAN

ruerto





Great Lakes St. Lawrence Governors & Premiers

• More than 30 years of collaboration among the region's chief executives:



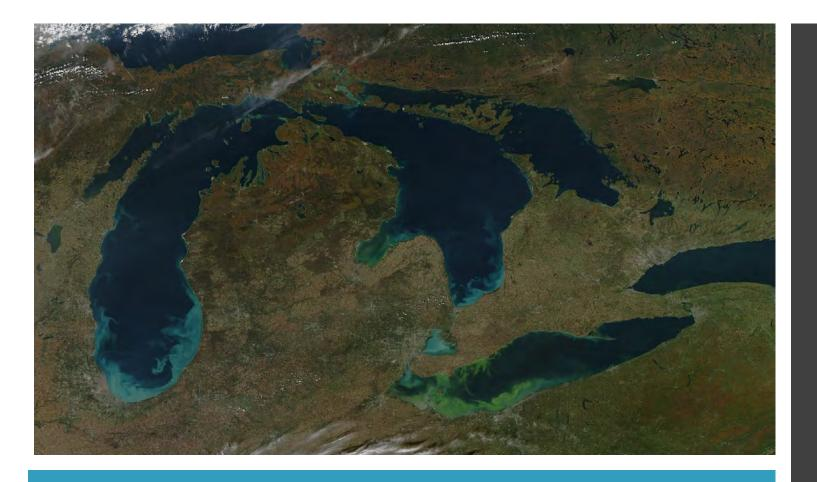
• Growing the region's economy and protecting the world's greatest freshwater system

• Chair:

Wisconsin Governor Tony Evers

• Vice Chair:

Ohio Governor Mike DeWine



Great Lakes St. Lawrence Governors & Premiers Award-Winning Project Portfolio

Economy

- Promoting SME Exports
- Growing Strong Clusters
 - Maritime Transportation
 - Tourism
 - Cruising
- Attracting Foreign Investment

• Environment

- Managing Sustainable Water Use
- Restoring and Protecting the Great Lakes St. Lawrence



GSGP Trade Missions





Abu Dhabi, Argentina, Australia, Brazil, Chile, Czech Republic, Colombia, Dubai, Germany, India, Indonesia, Mexico, New Zealand, Peru, Poland, Romania, South Africa, Qatar, Québec, Tanzania, Thailand, Turkey, Vietnam, UAE and the United Kingdom





UNITED FOR GROWTH

Recipient of 2020 President's "E" Award for Export Service

The President's E Award and E Star Award	E
Recognizing Excellence in Exporting	

The President's "E" Award is the highest recognition any U.S. entity can receive for making a significant contribution to the expansion of U.S. exports.

Caribbean Trade DevelopmentOpportunities

Great Lakes St. Lawrence Governors & Premiers

2 December 2021

Richard Zurba / Executive Director Kemi Linton / Director, Caribbean Juan Millan / Senior Advisor





Introductions



Central America and the Caribbean



40 + countries across the English, French and Spanish Caribbean/ Central America

71.5 million people

Over USD 57 billion in imports from the Caribbean & Central America for 2019.

DR imports were 9.2 billion for 2019

GSGP, Caribbean Trade Office (CTO) Staff Presence



Introductions











GSGP, Caribbean Trade Office (CTO) Members



Introductions









Richard Zurba

Kemi Linton

Juan Millan

Executive Director

Director, Caribbean

Director, CARD

GSGP, Caribbean Trade Office (CTO) Key Contacts



Presentation Outline



- Overview of Caribbean Markets
- Key Development Trends
- Sector Specifc Trends
- Regional Distribution, Shipping and Logistics





The CARIBBEAN/CENTRAL AMERCIA REPRESENTATION






Dominican Republic-Central America-USA Free Trade Agreement (CAFTA-DR)

Overview of Caribbean/Central American/DR Market

Long historical trading relationship with the USA through the:

- Caribbean Basin Economic Recovery Act 1984 (CBERA)
- US-Caribbean Basin Trade Partnership Act 2002 (CBTPA)
- Haitian Hemispheric Opportunity through Partnership Encouragement Act 2008 (HOPE)
- Haiti Economic Lift Program 2010 (HELP)







Overview of Caribbean/Central American/DR Market



REGION

USA GOODS USA GOODS EXPORTS (2019) (2019) \$26.5 billion \$11.3 billion \$31.4 billion \$20.8 billion





Central America

Caribbean

Source:(http://tse.export.gov/)

Overview of Caribbean/Central American/DR Market

- Caribbean Diaspora in the USA
- Familiarity with USA Brands, Taste ,Culture
- Imports from the USA have been beneficial due to proximity and quality.
- High food imports & linkages with the tourism sector
- High tourist destination, approximately 50% USA.
- Regulatory environment open to USA products.









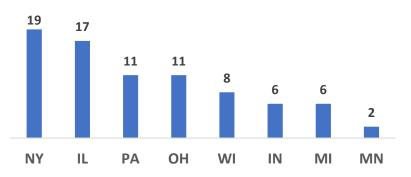
Bahamas summary

• Total imports from Great Lakes states:

- Main states: New York, Illinois, Pennsylvania, Ohio
- Main products: machinery, vehicles, iron and steel.









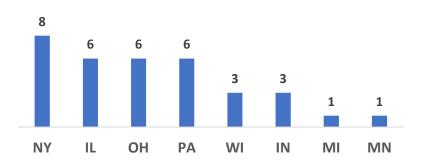
Barbados summary

• Total imports from Great Lakes states:

- Main states: New York, Illinois, Pennsylvania, Ohio
- The imports really concentrate in two categories: nuclear reactors and machinery and essential oils and cosmetics
- Main products: Nuclear reactors, electric machinery, essential oils and cosmetics, chemical products.









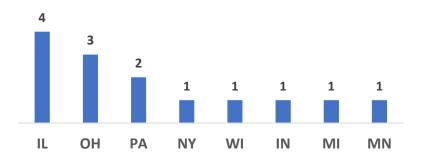
Belize summary

• Total imports from Great Lakes states:

- Main states: Illinois, Ohio, Pennsylvania
- Imports are very concentrated: they come mostly from the three main states.
- Main products: Vehicles, nuclear reactors, machinery, meat.









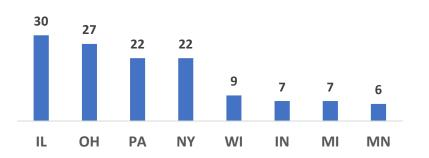
Jamaica summary

• Total imports from Great Lakes states:

- Main states: Illinois, New York, Ohio, Pennsylvania
- In the food category the main imports are prep cereal, flour, starch or milk and bakers wares.
- Main products: Nuclear reactors, electric machinery, food and vehicles.









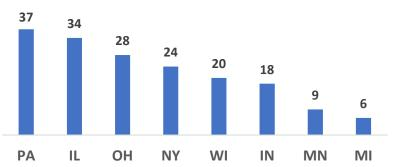
Trinidad & Tobago summary

• Total imports from Great Lakes states:

- Main states: Illinois, Pennsylvania, Ohio, New York, Wisconsin.
- Main products: Nuclear reactors, electric machinery, medical instruments and food.









Key Business Trends



- Technology and digital services/other professional services
- Infrastructural development/Construction
- Maritime sector development
- Tourism and linkages across sectors
- Food security: Agriculture, Agri-tech, Food



Sustainable development, Renewable Energy/energy efficiency, waste management



Sector Specific Trends



- Guyana: oil and gas and major infrastural development projects
- Organisation of East Caribbean States (OECS): Blue economy/port development, construction and digital services/eccomerce, retail, innovation
- CARICOM/CA: Food and Fast Moving Consumer Goods, Retail, Health Products, Agri-tech, Infrastructure, Construction, Toursim & Hospitality, Port/Maritime sector

U.S. exported over US\$2 billion in U.S. consumer-oriented foods to the Caribbean Basin in 2018, a growth of 4% from the prior year. (www.foodexport.org)



Regional Distribution, Shipping and Logistics

- Regional distribution, local distributors, end-users
- Weekly shipping routes
- Similar border clearance procedures
- Supply chain disruptions and impact on the region





Caribbean: Close Market



Trade between the USA and the Caribbean has been built on:

• Reliability

- Trusted brands, product quality
- Proximity-weekly shipping routes
- Experience
- Cultural Proximity










CENTRAL AMERICA + REPÚBLICA DOMINICANA= CARD



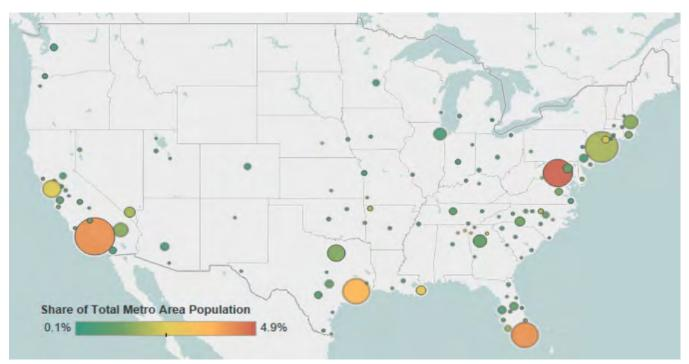






Central American migration to the USA





 The Great Lakes states in the USA are home to
 480,000 migrants

from Central America

 The most important location in Great Lakes is the New York metro area (48%).

State	Migrants	
New York	282,072	
Illinois	62,524	
Pennsylvania	36,201	
Ohio	29,700	
Indiana	20,765	
Minnesota	20,207	
Michigan	18,331	
Wisconsin	10,269	



GDP growth



- Strong growth predicted after covid
- Remittances reached \$34B during the pandemic: 10% increase

	100 M 100 M		
País	2019	2020	2021 ^b
Costa Rica	2,1	-4,5	3,0
Et Salvador	2,4	-8,6	3,5
Guatemala	3,8	-2,5	3,5
Honduras	2,7	-8,0	4,5
Nicaragua	-3,9	-4,0	1,3
Panamá	3,0	-11,0	5,5
República Dominicana	5,1	-5,5	5,0
Promedio CARD ^c	3,2	-6,1	4,2







- Several regional integration treaties and initiatives since 60's .
- General Treaty of Central American Economic Integration:
 - Free trade for 99% of the goods of Central American origin
 - Common tariffs for third-country goods

SICA

- SIECA is the authority that oversees the implementation of this treaty
- Customs union: next step in the integration. Guatemala and Honduras started a customs union in 2017, which El Salvador joined in 2018.









Multilateral funds

- International cooperation provides opportunities to work in Central America
 - Important role of USAID (with EU, Japan, etc.)
 - Foreign cooperation funds involve higher compliance requirements









International cooperation

- The US government has announced a 4year strategy addressing migration from Central America (Guatemala, Honduras, E Salvador)
- **4 billion USD** investments in Central America.
- Public-private partnership







World-class ports



Freight (TEU) in main ports (2019)

	TOTAL	10,939,158
	Cristóbal	975,213
	Manzanillo	2,313,346
	Colón	784,252
	PSA	873,361
Panamá	Balboa	1,762,417
	TCM	1,011,703
	Limón - Moín	218,688
Costa Rica	Caldera	298,175
Nicaragua	Corinto	167,798
	San Lorenzo	36,851
	Castilla	110,000
Honduras	Cortés	643,856
El Salvador	Acajutla	249,472
	Santo Tomás	565,389
	Barrios	420,827
Guatemala	Quetzal	507,810







Roads and airports

GUATEMALA

Fuente: SIECA con información de los Ministerios de Comunicaciones, Obras Públicas, Infraestrucutra o Transporte.



Estadísticas aeroportuarias (2019)

País	Aeropuerto	Año	Volumenes de carga (ton)
Guatemala	La Aurora	2019	70,845
El Salvador	Monseñor Óscar Arnulfo Romero y Galdámez	2018	92,777
Honduras	Toncontín	2018	19,972
Nicaragua	Augusto César Sandino	2017	25,639
Costa Rica	Juan Santa María	2019	92,072
Panamá	Tocumen	2019	121,205
	TOTAL		422,510

Fuente: SIECA



Connectivity and infrastructures



- Coordinated border management program
- Customs modernization
 - RFID technology
 - Automated cameras
- DUCA: single customs document for trade
- Regional logistics plan



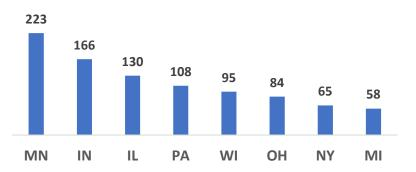
Costa Rica summary

• Total imports from Great Lakes states:

- Precision equipments like optic, photo, medical and surgical from Minnesota, and electronics from Indiana are the highest exports.
- **Main products**: industrial, like precision equipment, electric equipment and electronics, machinery, plastics.
- Main suppliers: Minnesota, Indiana, Illinois.









Dominican R. summary

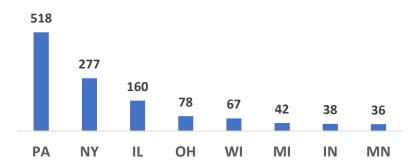
• Total imports from Great Lakes states:

1.217 billion dollars

- Diversity of products. The two most important ones, oil and tobacco, are exported only from Pennsylvania and represent 29% of the total exports.
- Main products: oil, tobacco, precious stones, machinery and equipment.
- Main states: Pennsylvania, New York, Illinois









El Salvador summary

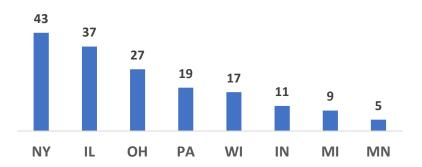
• Total imports from Great Lakes states:

169 million dollars

- Diversity of exports, distributed between different states. Textiles and aircraft from New York are the highest item.
- Main suppliers: New York, Illinois, Ohio
- Main products: machinery, textiles, food and vehicles









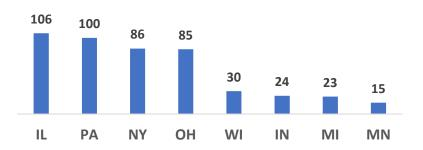
Guatemala summary

Total imports from Great Lakes states:
 470 million dollars

- Main states: Illinois, Pennsylvania, New York, Ohio.
- Main products: machinery, vehicles, textiles, unclassified.









Honduras summary

• Total imports from Great Lakes states:

326 million dollars

- Imports are diverse, coming from different states and involving a variety of products.
- Main states: Indiana, Illinois, Pennsylvania
- Main products: electronics, meat, plastics, machinery.







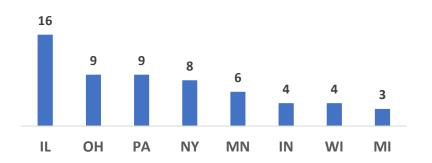


Nicaragua summary

- Total imports from Great Lakes states:
 60 million dollars
- Main states: Illinois, Ohio, Pennsylvania, New York
- Main products: meat, machinery, textiles, electronics









Panama summary

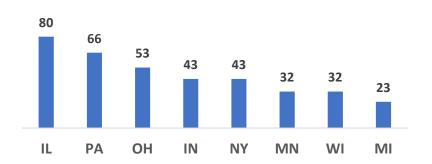
• Total imports from Great Lakes states:

374 million dollars

- Panama is the only country with high pharma imports, mainly from Indiana.
- Main states: Illinois, Pennsylvania, Ohio, Indiana, New York
- Main products: pharma, machinery, vehicles, electronics









Final tips



- It is a promising market: agri-business, tourism or near-shoring,
- With their own challenges corruption, insecurity, market differences...
- Hard to find a partner that covers both CA and DR
- Long sales process and based on personal relations and more casual sytle...
 - *it takes time but CARD is worth the ride!*



Q & A



Contact information:

- Kemi Linton
- Email:<u>klinton@gsgpcto.net</u>
- Tel: (246) 244-1823
- Richard Zurba
- Email: gsgp@gsgpcto.net
- Juan Millan
- Email: jmillan@gsgpcto.net



GREAT LAKES ST. LAWRENCE GOVERNORS & PREMIERS





GSGP Trade Mission to South Korea & Japan 2022

Multi-Sector Trade Mission February 21-25, 2022

postponed

Each mission participant will receive a customized schedule of B2B meetings to meet with prospective customers and business partners.



Mission Costs:

In-Person Participation Fee: US \$1,500 per company (additional company participant \$500) Includes group ground transport, networking events, briefing and logistical assistance.

Brief Market Research & Customized Appointment Setting Fee*: South Korea US \$2,970 Japan US \$4,000

* Grant funding is available in many States to offset from 50-75% of mission costs.

Registration Deadline: December 15, 2021



http://www.gsgp.org/projects/international-trade/trade-missions/

Israel Trade Mission

May 15-19, 2022

- Multi-Sector Trade Mission to Israel
- Mission Participation Fee US \$1,500 per company (each additional participant \$500)
- Appointment Setting Fee US \$3,200 IL, MI, OH, PA Complimentary

Mission registration deadline: February 18, 2022

- Grant funding is available in many States to offset travel costs and mission fees.
- <u>http://www.gsgp.org/projects/international-trade/trade-missions/</u>







UNITED FOR GROWTH

Questions?



Zoë Munro

Program Director

P 614.507.3989

E <u>zmunro@gsgp.org</u>

www.gsgp.org